

# HARNESS THE POTENTIAL OF LIVE REMOTE PRODUCTION



Capitalize on the potential of remote production for extensive event coverage from anywhere in the world. Take advantage of multiple solution options to ensure seamless live broadcasting.

#### **Portable**

# ONE

- $\triangle$  Switch from single channel transmission to mult-channel REMI anywhere, anytime.
- $\triangle$  Latency as low as 0.3s on cellular only.
- △ Fully synchronized multi-camera transmission.
- △ Future proofed advanced 5G MIMO antenna array.
- $\triangle$  Only product in its class that supports six embedded 5G 3GPP Release 16, sub-6 GHz modems.
- $\triangle$  Supports up to four 1080P/4K HDR channels.
- $\triangle\;$  Integrated end-to-end cloud-based live video production from the field to distribution.
- $\triangle$  Ultra Lightweight, battery powered design for go-anywhere operation.

# TVU Timelock

- $\triangle$  For untethered remote production applications using cellular connectivity.
- $\triangle\;$  Synchronize multiple TVU One transmitters and receivers together.
- $\triangle\;$  Camera operators are free to roam the production space with no attached cables.
- $\triangle\;$  Control multiple devices with fixed, low latency from a single. Command Center GUI.

#### Rackmount

# TVU RPS

- $\triangle\;$  For fixed remote production applications using wired, private or commodity,internet connections.
- $\triangle\;$  Fully synchronized transmission of up to six SDIsources two return feeds.
- △ Transcontinental latency-as low as 0.5 seconds.
- $\triangle\;$  VLAN tunnel provides peripheral connectivity between the studio and the field.
- △ Aggregates multiple wired links for greater bandwidthand redundancy.
- $\triangle$  Outputs independent SRT or permits TVU ISSPmonitoring of IP streams.

# TVU RPS Link Encoder

- △ Suitable for remote production applications using wireless or wired commodity internet.
- △ Aggregates multiple cellular, satellite and ethernet. connections for greater bandwidth and redundancy.
- △ Fully synchronized transmission of up to six SDI sources + two return feeds.
- △ Glass-to-glass latency as low as 500ms.
- VLAN tunnel provides peripheral connectivity between the studio and the field.

#### Remote Production Brochure

# TVU RPS

# Frame accurate multi-camera REMI at-home production over IP

With a 1RU encoder at the venue and a separate decoder at the remote studio, RPS transmits up to six fully frame synchronized HD sources from a remote location to your studio, allowing you to use your existing production equipment to produce a remote live event. TVU RPS also supports up to two HD return video feeds, 16 audio channels per input, delivers sub-second latency down to 0.5 seconds and features H264 or HEVC CBR or VBR encoding for efficient data use over commodity internet.

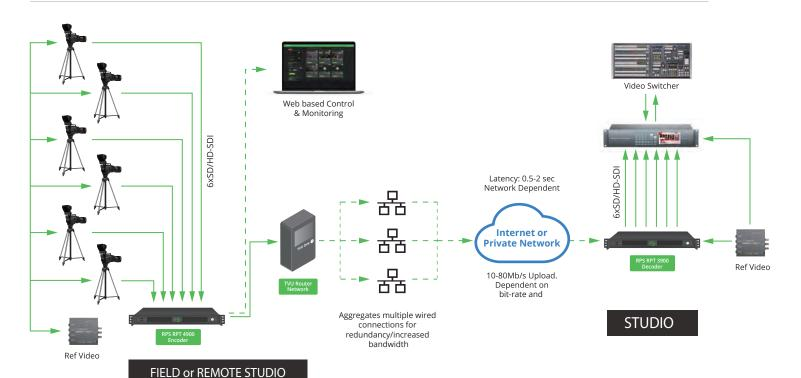


#### Workflow

- △ TVU RPS can transit from one encoder to a single decoder or two decoders simultaneously (for redundancy and different workflows) or from the encoder to TVU Producer for purely cloud based production.
- △ User-friendly web-based interface grants control over all aspects of transmission, including encode bit-rate and latency settings, and provides a low-latency preview of all six channels.
- △ Ultra-low latency preview in 4-ch. mode allows effective control of remote cameras.
- $\triangle$  Provides up to two low-latency return video feeds from the studio back out to the encoder in the field.
- △ VLAN tunnel allows you to extend IP studio peripherals such as camera tally, intercom, CCU or other setups out to the field.

- △ TVU RPS encoders can be installed in the field behind networks firewalls and only require outbound internet connectivity with no special port forwarding required even for return video feeds.
- △ TVU RPS sessions can be controlled completely in the cloud using TVU Command Center, using the locally host web interface on the encoder or using a mouse/keyboard and local HDMI monitor.
- $\triangle$  It is possible to aggregate up to two separate links on the encoder and decoder, for increased bandwidth and/or redundancy.
- △ TVU RPS can deliver fiber-like reliability by aggregating multiple independent commodity Internet connections. All connections are used simultaneously, load balanced and provides automated rollover redundancy.
- △ TVU RPS outputs independent SRT or permits TVU ISSP monitoring of IP streams of each channel at the decoder, enabling the distribution of ISO feeds for monitoring or distribution without needing to re-encode the SDI outputs.

# Workflow diagram for TVU RPS



### Technical Specifications\*

Porm Factor  IRU Rack-Mount Chassis  OS  Linux  Encoder  6 Channel Version: 6 primary (H264 or HEVC), 4:2:0 CBR/VBR, 2 x Return Video Feeds with 16 channel embedded audio support per channel and preview  4 Channel Version: 6 primary (H264 or HEVC), 4:2:0 CBR/VBR, 2 x Return Video Feeds with 16 channel embedded audio support per channel and preview  Video Resolutions  SD/HD - SDI (1080-50i/59.94i, 1080p50/59.94 support*, 720-50p/59.94p, NTSC/PAL) * can only support 4-channels live with no preview on the 6 channel version  Video Inputs  6-ch version SD/HD-SDI 1.0/2.3 DIN connectors: Ports 1-6 utilized for primary transmission and Ports 7-8 used for return video  4-ch version SD/HD-SDI BNC connectors: Ports 1-4 utilized for primary transmission and Ports 3-4 used for return video( if applicable)  Genlock Input (Decoder)  Ref: 1.0/2.3 DIN, BB or Tri level (BNC adapter included)  Transmission Protocol  Inverse Statmux +  Network Interface  2 independent 10/100/1000 BASE-T RJ45 Ethernet ports (one for VLAN and one for WAN), 2 x USB 2.0, 2USB 3.0  Display  HDMI and VGA  USB Ports  2x USB 3.0; 2x USB 2.0
Encoder  6 Channel Version: 6 primary (H264 or HEVC), 4:2:0 CBR/VBR, 2 x Return Video Feeds with 16 channel embedded audio support per channel and preview  4 Channel Version: 6 primary (H264 or HEVC), 4:2:0 CBR/VBR, 2 x Return Video Feeds with 16 channel embedded audio support per channel and preview  Video Resolutions  SD/HD - SDI (1080-50i/59.94i, 1080p50/59.94 support*, 720-50p/59.94p, NTSC/PAL) * can only support 4-channels live with no preview on the 6 channel version  Video Inputs  6-ch version SD/HD-SDI 1.0/2.3 DIN connectors: Ports 1-6 utilized for primary transmission and Ports 7-8 used for return video  4-ch version SD/HD-SDI BNC connectors: Ports 1-4 utilized for primary transmission and Ports 3-4 used for return video( if applicable)  Genlock Input (Decoder)  Ref: 1.0/2.3 DIN, BB or Tri level (BNC adapter included)  Transmission Protocol  Inverse Statmux +  Network Interface  2 independent 10/100/1000 BASE-T RJ45 Ethernet ports (one for VLAN and one for WAN), 2 x USB 2.0, 2USB 3.0  Display  HDMI and VGA
embedded audio support per channel and preview  4 Channel Version: 6 primary (H264 or HEVC), 4:2:0 CBR/VBR, 2 x Return Video Feeds with 16 channel embedded audio support per channel and preview  Video Resolutions  SD/HD - SDI (1080-50i/59.94i, 1080p50/59.94 support*, 720-50p/59.94p, NTSC/PAL) * can only support 4-channels live with no preview on the 6 channel version  Video Inputs  6-ch version SD/HD-SDI 1.0/2.3 DIN connectors: Ports 1-6 utilized for primary transmission and Ports 7-8 used for return video  4-ch version SD/HD-SDI BNC connectors: Ports 1-4 utilized for primary transmission and Ports 3-4 used for return video( if applicable)  Genlock Input (Decoder)  Ref: 1.0/2.3 DIN, BB or Tri level (BNC adapter included)  Transmission Protocol  Inverse Statmux +  Network Interface  2 independent 10/100/1000 BASE-T RJ45 Ethernet ports (one for VLAN and one for WAN), 2 x USB 2.0, 2USB 3.0  Display  HDMI and VGA
embedded audio support per channel and preview  Video Resolutions  SD/HD - SDI (1080-50i/59.94i, 1080p50/59.94 support*,720-50p/59.94p, NTSC/PAL) * can only support 4-channels live with no preview on the 6 channel version  Video Inputs  6-ch version SD/HD-SDI 1.0/2.3 DIN connectors: Ports 1-6 utilized for primary transmission and Ports 7-8 used for return video 4-ch version SD/HD-SDI BNC connectors: Ports 1-4 utilized for primary transmission and Ports 3-4 used for return video( if applicable)  Genlock Input (Decoder)  Ref: 1.0/2.3 DIN, BB or Tri level (BNC adapter included)  Transmission Protocol Inverse Statmux +  Network Interface  2 independent 10/100/1000 BASE-T RJ45 Ethernet ports (one for VLAN and one for WAN), 2 x USB 2.0, 2USB 3.0  Display  HDMI and VGA
Support 4-channels live with no preview on the 6 channel version  6-ch version SD/HD-SDI 1.0/2.3 DIN connectors: Ports 1-6 utilized for primary transmission and Ports 7-8 used for return video  4-ch version SD/HD-SDI BNC connectors: Ports 1-4 utilized for primary transmission and Ports 3-4 used for return video( if applicable)  Genlock Input (Decoder) Ref: 1.0/2.3 DIN, BB or Tri level (BNC adapter included)  Transmission Protocol Inverse Statmux +  Network Interface 2 independent 10/100/1000 BASE-T RJ45 Ethernet ports (one for VLAN and one for WAN), 2 x USB 2.0, 2USB 3.0  Display HDMI and VGA
7-8 used for return video  4-ch version SD/HD-SDI BNC connectors: Ports 1-4 utilized for primary transmission and Ports 3-4 used for return video( if applicable)  Genlock Input (Decoder) Ref: 1.0/2.3 DIN, BB or Tri level (BNC adapter included)  Transmission Protocol Inverse Statmux +  Network Interface 2 independent 10/100/1000 BASE-T RJ45 Ethernet ports (one for VLAN and one for WAN), 2 x USB 2.0, 2USB 3.0  Display HDMI and VGA
for return video( if applicable)  Genlock Input (Decoder) Ref: 1.0/2.3 DIN, BB or Tri level (BNC adapter included)  Transmission Protocol Inverse Statmux +  Network Interface 2 independent 10/100/1000 BASE-T RJ45 Ethernet ports (one for VLAN and one for WAN), 2 x USB 2.0, 2USB 3.0  Display HDMI and VGA
Transmission Protocol Inverse Statmux +  Network Interface 2 independent 10/100/1000 BASE-T RJ45 Ethernet ports (one for VLAN and one for WAN), 2 x USB 2.0, 2USB 3.0  Display HDMI and VGA
Network Interface  2 independent 10/100/1000 BASE-T RJ45 Ethernet ports (one for VLAN and one for WAN), 2 x USB 2.0, 2USB 3.0  Display  HDMI and VGA
2 x USB 2.0, 2USB 3.0  Display HDMI and VGA
USB Ports 2x USB 3.0; 2x USB 2.0
·
Ethernet 2x 1 GigE Ethernet ports (WAN+VLAN)
Power Source 100-240V ~/3.5A 47Hz-63Hz
<b>Dimensions</b> 16.92in (430mm)L x 10.39in (264mm)W x 1.77in (45mm)H
Weight 9.56lbs (4.34 kg)
Operating Temperatures 32F - 89.6F; 0C - 32C
Power Supply Single or optional Dual

#### Key Features

- △ Supports up to six fully synchronized transmission.
- △ Dependable, fixed low latency transmission over standard commodity wired Internet connections.
- △ Multiple encode behaviors to suit virtually any CBR, VBR and VBR with Channel Priority modes.
- △ Connect production peripherals such as IP talkback, CCU, remote camera control, tally and more from the studio to the field using the VLAN tunnel.
- $\triangle$  Supports up to two high quality return feeds.
- △ Ultra Low latency web preview allows for effective control of remote cameras.

#### Use Cases

- \* Sports TVU RPS helps cover multi camera sporting events economically. It also helps in covering multiple events with the same production crew back to back. Just send cameras and camera operators into the field and contribute synchronized camera feeds via IP over the conventional internet back to their in-house control room for switching, and the addition of graphics, effects, text and other production elements. Entire production crew is no longer needed on site.
- News When important stories happen away from the studio, TVU RPS plays an important role in making it possible to deliver that same professional, high-quality broadcast to its audience. Be it covering an event/ morning shows from multiple cameras or management and control from a remote studio RPS can help.
- Media Production Conducting a talk show at the same time as an award show has never been that easy and cost effective. RPS helped to reliably transport video from one location to another, yielding professional-level results while still making economic sense.

# TVU RPS Link Encoder

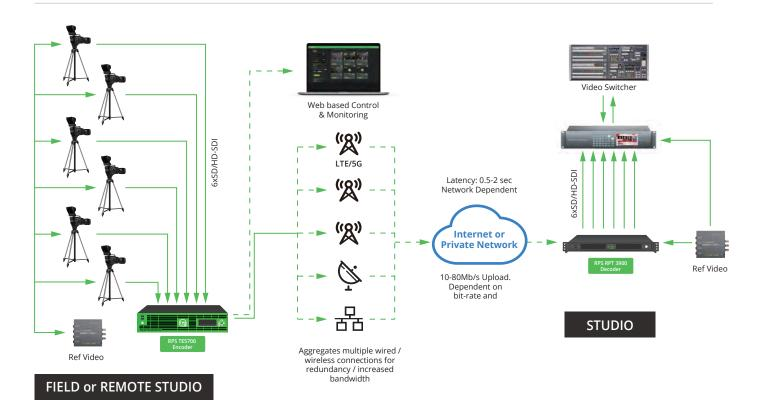
The TVU RPS Link Encoder provides multi-camera, synchronized remote production capability using IS+ and aggregating up to 12 connections. This includes embedded 5G/LTE modems, WIFI, Ethernet or satellite.



## Key Features

- △ IP based peripherals including talkback system, tally lights, and remote cameras have full connectivity via VLAN tunnel
- $\triangle$  Latency over commodity internet as low as 500ms
- △ Compatible with the existing TVU RPS hardware decoder
- △ Lego like interconnection with TVU's complete Cloud Production ecosystem
- △ Low latency source preview (200-300ms) for remote camera operation
- $\triangle$  H264 or HEVC encoding up to 15Mb/s per channel (VBR and CBR)
- △ RPS can be controlled and monitored using its built-in web interface or via TVU Command Center

# Workflow diagram for TVU RPS Link Encoder



Remote Production Brochure

# Technical Specifications\*

Model	TE5700
Form Factor	2RU Rack-Mount Chassis
OS	Linux
Encoder	6 channel version: 6 primary (H264 or HEVC), 4:2:0 CBR/VBR, Return video feeds with 16 channel embedded audio support per channel and preview.
	4 channel version: 4 primary (H264 or HEVC), 4:2:0 CBR/VBR, Return video feeds with 16 channel embedded audio support per channel and preview.
Video Resolutions	SD/HD - SDI (1080-50i/59.94i, 1080p50/59.94 support*,720-50p/59.94p, NTSC/PAL) * can only support 4-channels live with no preview on the 6 channel version
Video Inputs	6-ch version SD/HD-SDI 1.0/2.3 DIN connectors: Ports 1-6 utilized for primary transmission and Ports 7-8 used for return video
	4-ch version SD/HD-SDI BNC connectors: Ports 1-4 utilized for primary transmission and Ports 3-4 used for return video( if applicable)
Genlock Input (Decoder)	Ref: 1.0/2.3 DIN, BB or Tri level (BNC adapter included)
Transmission Protocol	Inverse Statmux +
Network Interface	2x GigE Ethernet
Display	HDMI and VGA
Embedded Modems	Up to 6 5G/LTE/4G/3G modems with external SMA antenna ports. System ships standard with high-gain external antennas
USB Ports	3 × USB 3.0; 4 × USB 2.0
WiFi/Hotspot	$2 \times \text{Built}$ in 2.4/5GHz Wifi connections for WAN connectivity and internal HotSpot use. Ships standard with external antennas
Ethernet	2 x GigE Ethernet
Power Source	100-240V ~/3.5A 47Hz-63Hz
Dimensions	2U, 16.9"x3.5"x15.3"
Weight	8.6kg
Operating Temperatures	0°C to 35°C
Power Supply	Dual

# ONE

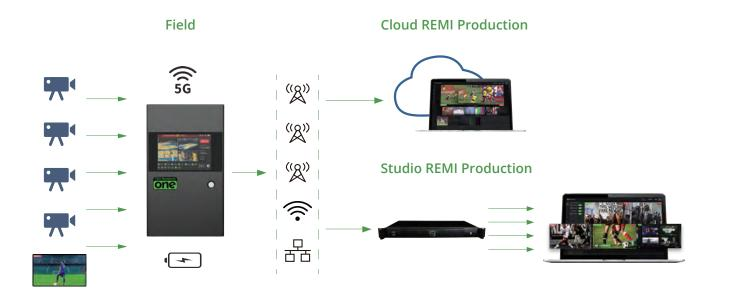
ONE is a first of its kind dual-purpose 5G cellular transmission and synchronized multi-camera remote production (REMI) in the smallest, lightest, and fastest portable transmitter available. Weighing in at just 1.79kg and only 200mm tall, the ONE is the most compact and full-featured portable 5G transmitter on the market that's also easy to use. Within seconds, it's ready for live 5G cellular transmission from a single video source. If synchronized frame accurate multi-camera live event coverage is desired, the ONE can switch to remote production for up to four video sources on the fly within minutes.



# Key Features

- △ Battery-powered
- △ Aggregates up to 12 cellular/Starlink/Ethernet/WiFi/satellite connections
- △ Up to four 1080P/4K HDR channels
- $\triangle$  Up to six embedded latest generation Sub 6GHz, 3GPP Release 16, 5G embedded modems that support both NSA and the latest SA networks, including IPv6
- △ Advanced 5G antenna array for all six 5G modems with support for network slicing
- △ Features 4:2:2 chroma subsampling for pixel perfect colors
- △ Supports worldwide 5G, LTE, and 3G bands
- △ Single channel return video feed
- △ Sub-second latency (0.5 seconds)
- △ Resilient Inverse Statmux (ISX) transmission protocol

#### Field to Cloud or On-Prem Production



Remote Production Brochure

# ONE Technical Specifications\*

Form Factor	Portable backpack
os	TVU 8
Video Resolutions	UHD 2160p 23.98/24/25/29.97/30/47.94/48/50/59.94/60 HD 1080p 23.98/24/25/29.97/30/47.94/48/50/59.94/60 HD 1080psf23.98/24/25/29.97/30 HD 1080i 50/59.94/60 HD 720p 50/59.94/60 SD PAL 625i/50 SD NTSC 525i/59.94
Video Inputs	Up to 4
Audio Inputs	Up to 8 channels embedded SDI, 8 channels embedded HDMI
Supported Data Connections	Simultaneously aggregates up to 12 data connections including internal/external cellular, WiFi, Ethernet, IP Microwave, Satellite (Starlink/Ka/Ku/BGAN). System includes up to 6 embedded 5G modems (w/ LTE/3G fallback), embedded 2.4/5GHz WiFi, Ethernet, and 4 USB connections for external modem connections
Modem Support	6 embedded 3GPP Release 16 5G/LTE/3G
Encoding and Compression Standard	H.264 or H.265/HEVC
Transmission Protocol	Inverse Statmux X
Variable Bit-Rate Encoding	TVU Smart VBR hardware encoder
Bit-Rate	100K-125Mbps
Return Video Feed	TVU Producer or SDI input at Server HotSpot stream on the same server
Recording	Supported, Dual Encoder
Glass-to-Glass Latency	0.3 seconds (via cellular)
WiFi	Onboard and external 2.4/5GHz
Start Up Time	Less than 30 seconds
Control Screen Specifications	3.5 inch, 16:10 LCD Touchscreen
Battery Run Times	Internal - 2 hours; External (PowerPac) - 4 hours
Transmitter Controls	One button power-on, onboard monitoring and management, remote monitoring and management using mobile smart device or Command Center web service
Storage	Up to 18 hours with 128 SD card
SD Card Slot (up to 256G)	1 card slot
Voice Communications	TVU RTIL VoIP or IFB
Color Space & Bit Depth	4:2:0 or 4:2:2 (Up to 1080p), 8bit or 10bit
External Interface Connections	SDI, HDMI, USB, Ethernet, IFB
Power Source	A single removable, rechargeable internal battery with an optional external Gold or V-Mount battery
DC Input	Right angle Mini Jack DC input that connects to external battery or supplied AC adapter. External power adapter: 11-19V DC
Dimensions	(210 x 120 x 70mm)
Weight	1.79kg
Operating Temperatures	0°C to 40°C (32°F to 104°F)
Certifications and Compliance	FCC and CE Compliant Anatel Certified

# TVU Timelock

# Wireless 4K/HDR At-Home remote production over aggregated cellular

TVU Timelock allows completely wireless, untethered remote production. Multiple camera-persons using standard TVU One / TVU One 4K devices transmitting via aggregated cellular can freely roam while covering an event. All TVU One devices and their corresponding receivers are synchronized together allowing production to take place at a remote location.

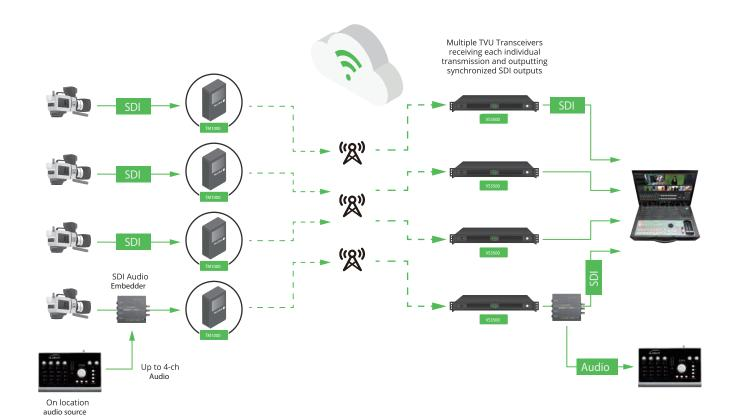
#### Key Features

- △ Synchronize up to 6 standard TVU One transmitters and 6 TVU receiver channels with a single set latency.
- △ SDI outputs from TVU Receivers used in a TimeLock session are synchronized.
- $\triangle$  Battery power and no tethered cables allows camera people to freely roam.
- △ Monitor and control a TimeLock session from a single TVU Command Center interface.

#### Use Cases

- **Sports** In sports, things can take a turn in a split second. With TVU Timelock, since the camera is not tethered to a cable, it allows the camera operator to freely move around and capture the exact frame that matters.
- best captured at multiple angles to give viewers the full experience. TVU Timelock makes it possible for camera crews to move throughout the venue to capture the intensity and excitement of the event, so people watching on their screens can feel like they are a part of it.
- Live, Multi-camera Television Easily setup and transmit a live, multi-camera television program from virtually anywhere or even on the move (e.g. morning show, red-carpet coverage, on location etc. ) without a complex setup or fixed bandwidth requirements.

## Workflow diagram



#### Testimonials for TVU Remote Production

#### Thiago Perrella

Engineering and Technology Director at Band



TVU RPS allowed us to provide a dual structure, with reduced cost and equipmment, and better operational management.



Sergi Galbany

Operations Director at Al Kan



TVU RPS completely passed the test and made our demonstration a success.



#### Kerry Phelvin

Technical Production Manager at S



The setup was rock solid. TVU RPS system performed flawlessly, moving over 30 terabytes for 16 days.



#### Travis Fletcher

Engineer at Rush Me



Our remote production setup for the WNBA is almost exclusively RPS. We get the maximum amount of channels out of anything we've ever demoed.



# Jake Demoske

A1 Sound at Rush Med



TVU RPS allows for 16 channels of audio which is amazing in that we can get redundancy from multiple channels over multiple camera paths... this helps us make sure that if one camera goes down or if we lose the feed, that we have redundant backup.





www.tvunetworks.com 20370 Town Center Lane, Suite 100, Cupertino, CA 95014 + 1.650.969.6732

\*Specifications are subject to change.

11/02/2023